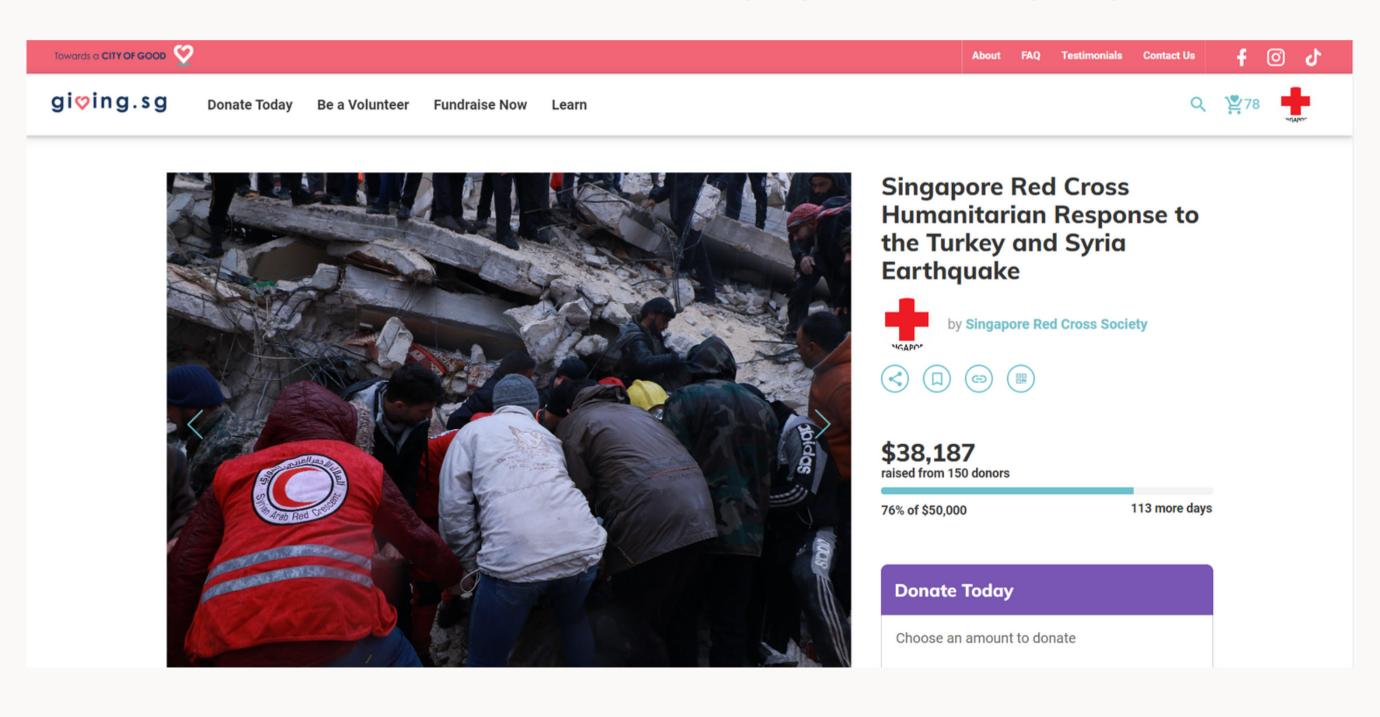


#### Step-by-Step Campaign Creation Guide

for the Turkey and Syria Earthquake

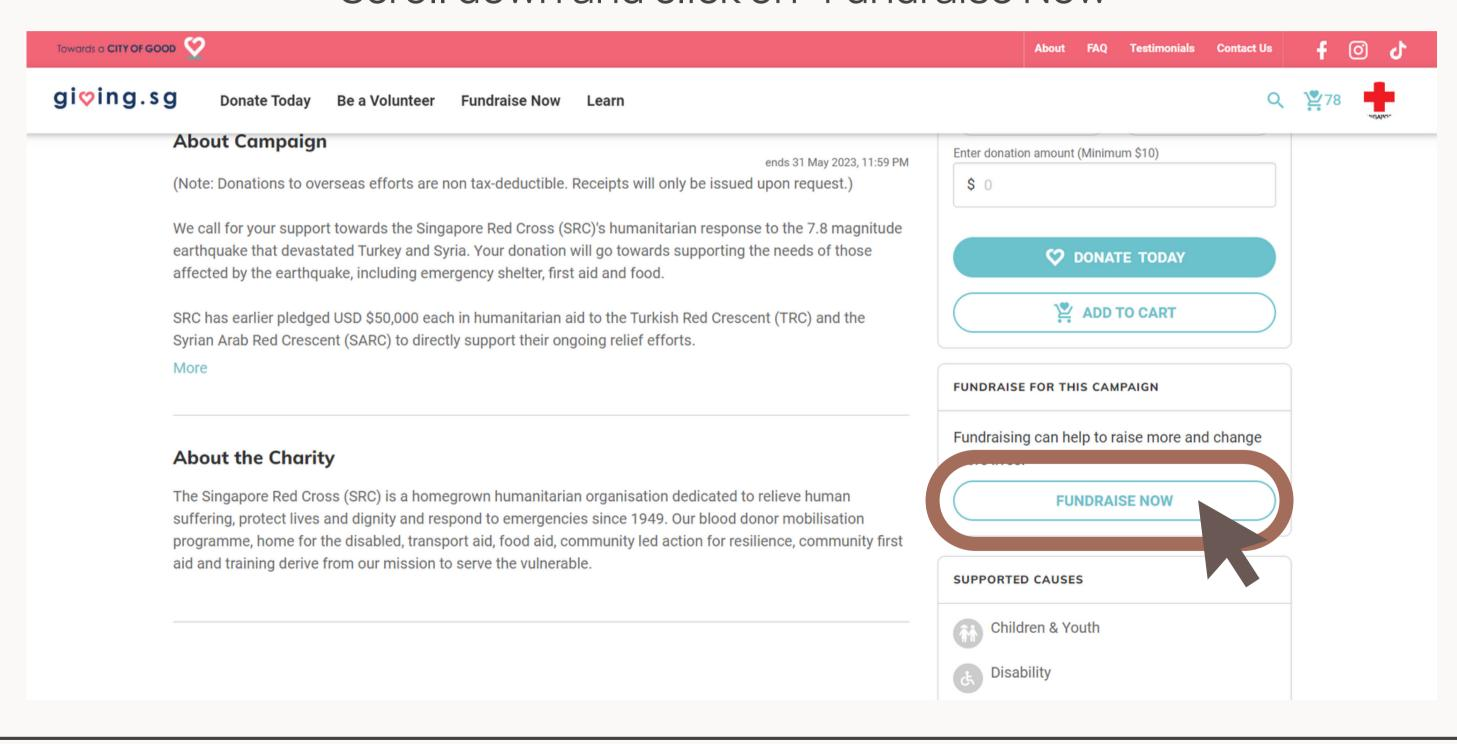


Click here to visit our Giving.sg fundraising page





#### Scroll down and click on "Fundraise Now"





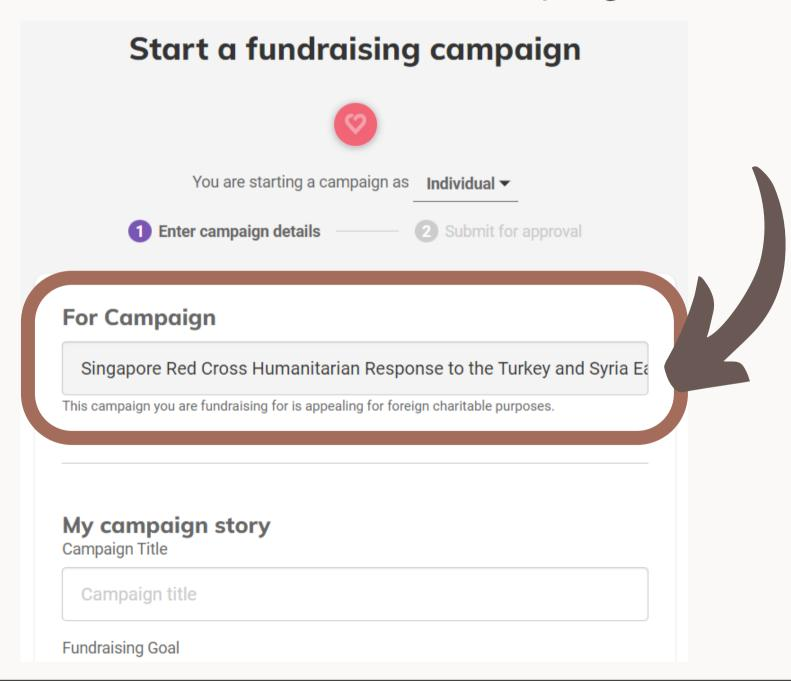
Login to your Giving.sg Account

You will be prompted by Giving.sg to login. If you do not have an account, you can create one here or log in with Facebook!

	Log In
	F LOG IN WITH FACEBOOK
	Your information is safe and secure with us.
	or log in with your email
Email	
Your er	nail address
Password	?
Your pa	ssword
	Forgot your password
	LOG IN



Ensure that you see this campaign title is selected under "For Campaign"





From here on, you may fill in your campaign details here (such as campaign title, campaign story, fundraising goal, campaign duration etc.).

Campaign title			
Fundraising Goal			
1000			
About Campaign			
Tell us your story			

days



#### Note: This part can be left as it is!

Animal Welfare	Families
Arts & Heritage	Health
Children & Youth	Humanitarian
Community	Social Service
✓ Disability	Sports
Education	Women & Girls
✓ Elderly	
Environment	



Once all is done, just press "Next" and submit!

We will let you know if we need anything to be changed. Otherwise we'll approve the fundraising campaign on our end and it will be started.

Some things to note!

- You will not be able to change the start date of your campaign after we have approved your campaign.
- If you have to redo your campaign, you will not be able to use the same link again.



# Thank you for Concreting a campaign!

If you have any questions or face any difficulty while setting up the page, feel free to reach out via email at <a href="mailto:fundraising@redcross.sg">fundraising@redcross.sg</a>